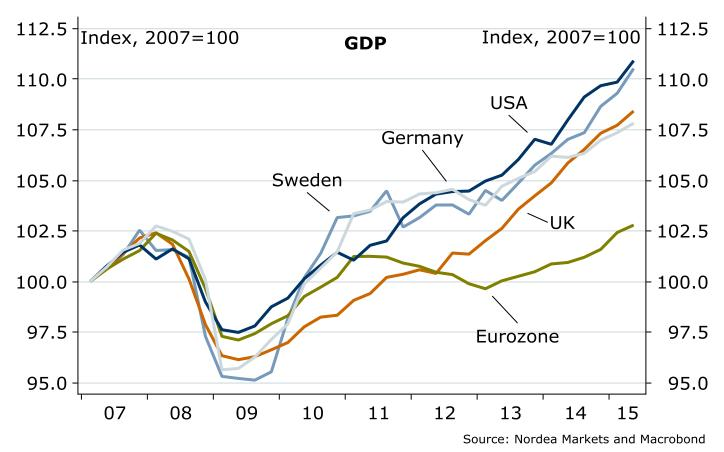


#### Swedish GDP in line with rate hikers...

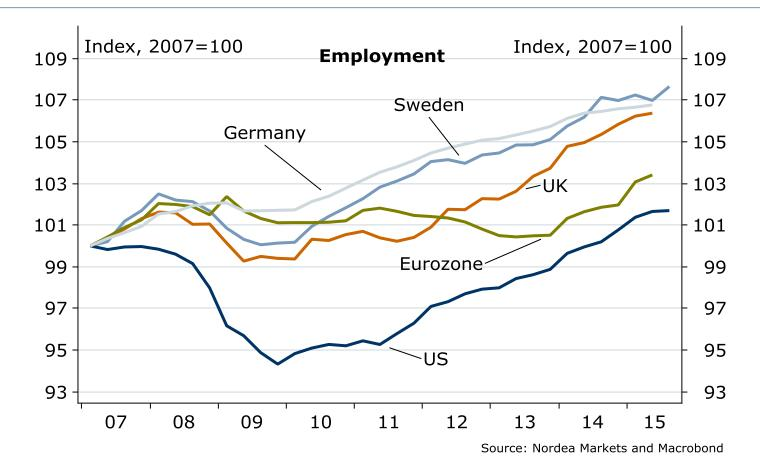


GDP*, % y/y	2014	2015E	2016E	2017E
Sweden	2.5	3.2	2.8	2.4
*calendar adjusted				





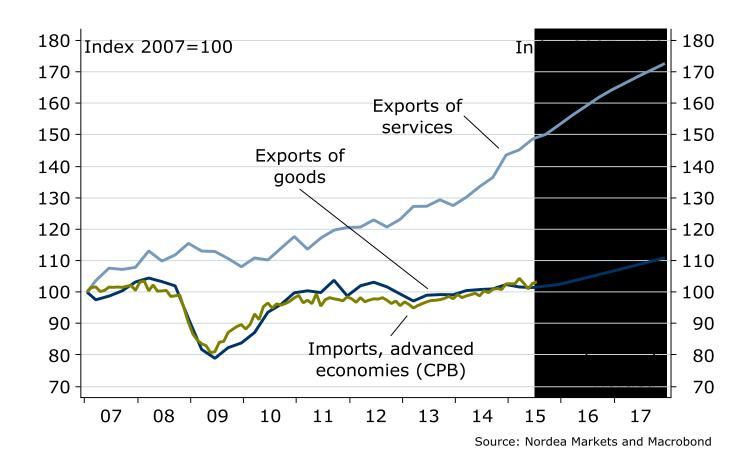
### ...and leading employment as well







#### Substantial changes – challenges







## Low productivity in large parts of the western world







#### Sweden benefited from China before the crisis





Nordea Markets is the name of the Markets departments of Nordea Bank Norge ASA, Nordea Bank AB (publ), Nordea Bank Finland Plc and Nordea Bank Danmark A/S.

The information provided herein is intended for background information only and for the sole use of the intended recipient. The views and other information provided herein are the current views of Nordea Markets as of the date of this document and are subject to change without notice. This notice is not an exhaustive description of the described product or the risks related to it, and it should not be relied on as such, nor is it a substitute for the judgement of the recipient.

The information provided herein is not intended to constitute and does not constitute investment advice nor is the information intended as an offer or solicitation for the purchase or sale of any financial instrument. The information contained herein has no regard to the specific investment objectives, the financial situation or particular needs of any particular recipient. Relevant and specific professional advice should always be obtained before making any investment or credit decision. It is important to note that past performance is not indicative of future results.

Nordea Markets is not and does not purport to be an adviser as to legal, taxation, accounting or regulatory matters in any jurisdiction.

This document may not be reproduced, distributed or published for any purpose without the prior written consent from Nordea Markets.

# Thank you!

Annika Winsth
Chief Economist Sweden
+46 8-614 86 08
annika.winsth@nordea.com